2022 (?) NORTHEAST FLORIDA **VETERAN &** FAMILY **NEEDS ASSESSMENT** REPORT

15 November 2022

ENDAVORS[®]

COMBINED ARMS





The Northeast Florida Center for Community Initative

Benjamin Miranda, Jr.

Director of Business Operations Endeavors









Mayor Lenny Curry

City of Jacksonville









Dr. Jill Palmer

Chief of Behavioral Health Endeavors









Kelly Finn Störmer

Executive Director, Combined Arms Institute Combined Arms

www.combinedarms.us/northeastfloridavets









Top 3 service gaps for veterans & their families in NE Florida?

| TWO | THREE |
|---|--|
| Benefits Assistance | Social Groups |
| Care from VA/Tricare of their Resources | More Service Offices for Vets |
| Service Officers for Veterans | |
| Financial Education | Mental Health |
| Financial Literacy | Underemployment |
| Financial Literacy | Underemployment/Unemployment |
| Employment | Dental Care (Affordable not free) |
| Access to Mental Health | Social Groups/Activities |
| Benefits Assistance | Financial Education |
| Financial Education | Benefits Assistance |
| Financial Education | |
| Communication | Systems that are Connected |
| Transportation/Car Repair | Where to Go for Support |
| Services for Rural Veterans | Misunderstanding of a "veteran" |
| | Benefits Assistance Care from VA/Tricare of their Resources Service Officers for Veterans Financial Education Financial Education Financial Literacy Financial Literacy Employment Access to Mental Health Benefits Assistance Financial Education Financial Education Triancial Education Transportation/Car Repair |









Dr. Jeffry Will

Director, Center for Community Initiatives University of North Florida









Methods

- Anonymous online survey
- August 10 September 25, 2022
- Targeted adults
 - \circ Veterans
 - \circ Service members
 - \circ Family members or caregivers of a Veteran / service member
 - Employees of Veteran / military service organizations
- Northeast Florida

o Duval, Clay, St. Johns, Nassau, and Baker Counties









Respondents

- 1,457 survey respondents
 - \circ 1,174 Veterans
 - \circ 220 family members of Veterans / active-duty members
 - \circ 34 service members currently on active duty
 - \circ 15 caregivers
 - 21 Veteran / military service organization employees (7 were also Veterans)

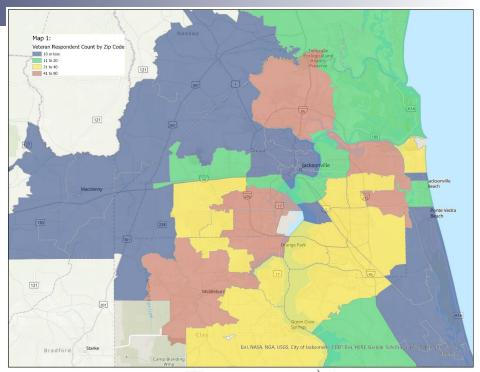








Veteran Respondent Count by Zip Code











Veteran Respondent Demographics

- · Average age of 60.1
- · Gender
 - · 71.6% male
 - · 24.6% female
 - · 3.8% non-binary gender
- · Race / Ethnicity
 - · 69.9% white
 - · 16.4% Black
 - · 6.9% Hispanic
 - · 6.8% other race

(multiracial, Asian, Native Hawaiian, Pacific Islander, American Indian, or Alaskan Native)

ENDAVORS[®]

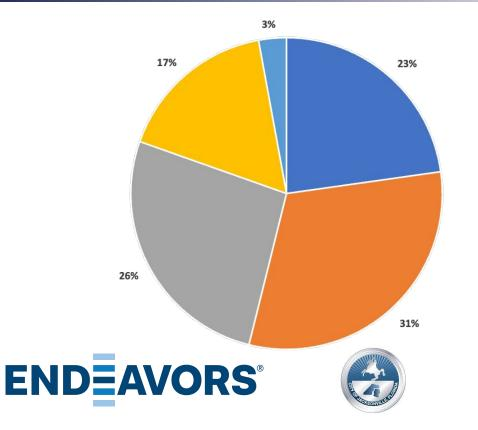






- · Marital Status
 - 68.4% married
 - 15.1% divorced
- 14.6% Veterans had children under
 18 living at home with them
- · Employment
 - · 34.5% retired
 - 33.1% employed full time.

Era of Service



The Northeast Florida Conter for Community Initiatives Conter for Community Initiatives

COMBINES ARMS

9/11 to Present

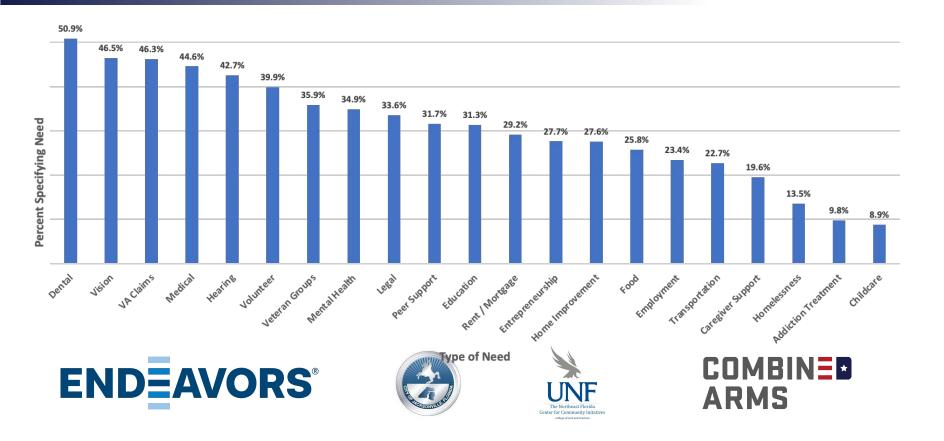
August 1990 to August 2001 (Persian Gulf War period)

May 1975 - July 1990

August 1964 - April 1975 (Vietnam War Period)

Before July 1964 (Korean War & WWII period)

Service Needs of Veteran Respondents



Mental Health Diagnoses of Veteran Respondents

- Reported diagnosed
 - · Over 40% of Veterans reported a diagnosis of depression or anxiety
 - · Almost 30% of Veterans reported a diagnosis of PTSD
 - 5% of Veterans reported traumatic brain injury
 - · 5% of Veterans reported substance use disorder
- Reported receiving services
 - Of Veterans reporting depression or anxiety, 15% percent were NOT receiving assistance
 - · Of Veterans reporting PTSD, 26% were NOT receiving assistance
 - · Of Veterans reporting traumatic brain injury, half were NOT receiving assistance
 - · Of Veterans reporting substance use disorder, 14% were NOT receiving assistance

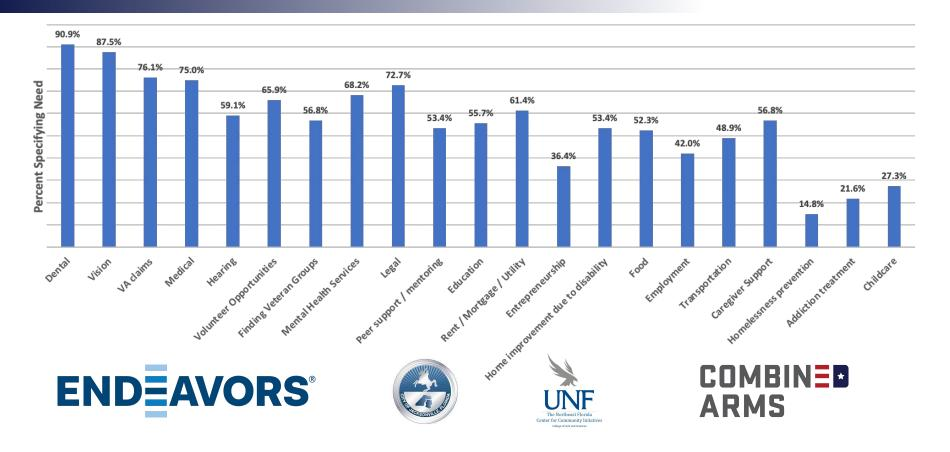




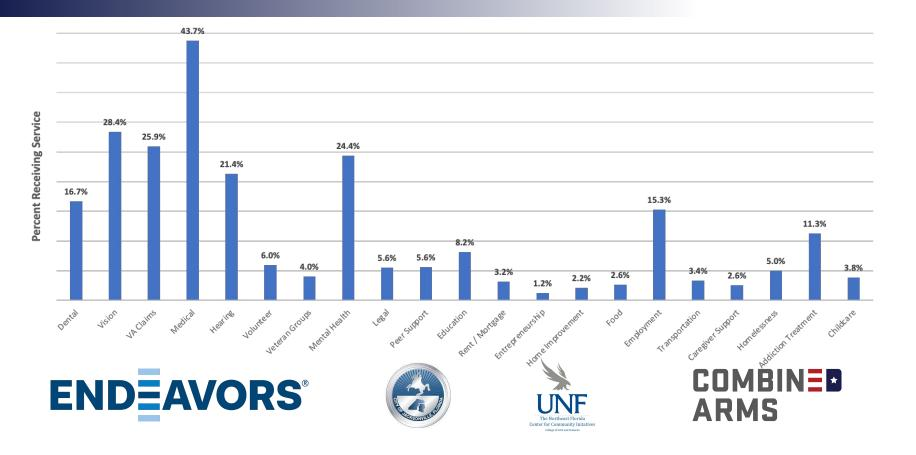




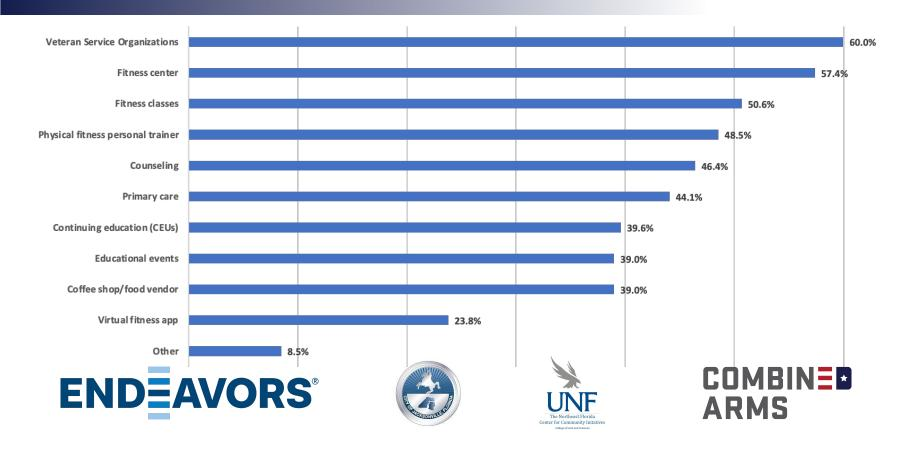
Service Needs of Family Member Respondents



Services Received by Veterans



Veteran Wellness Center Services - Veterans



Service Gaps Identified by Veteran Service Organizations

- Top 4 service gaps
 - Housing and Homelessness (76%)
 - · Healthcare (62%)
 - Mental Health and Substance Abuse (62%)
 - · VA Benefits (52%)









Questions?

www.combinedarms.us/northeastfloridavets









2022 **(?)** NORTHEAST FLORIDA . **VETERAN &** FAMILY **NEEDS ASSESSMENT** REPORT

ENDAVORS[®]

COMBINED ARMS





The Northeast Florida Center for Community Initative